

Company presentation

in

May 2024

IMPORTANT: Please read the following before continuing. The following applies to this document, which has been prepared by Theon International PLC (the "**Company**") solely for discussion purposes in relation to the Company and its subsidiaries (together, the "**Group**") for information and background purposes only (the "**Information**"). The Information should be read together with any further disclosures the Company has made and may make in documents it files with the Cyprus Securities and Exchange Commission and with the Euronext Amsterdam.

The Information contains certain financial information from the audited combined financial statements of the Group as of and for the fiscal year ended December 31, 2023 and preliminary financial information for the three-month period ended 31 March 2024, prepared in accordance with International Financial Statements ("**IFRS**") as adopted by the European Union (EU) and the requirements of the Cyprus Companies Law, Cap 113. Such information is subject to updating, revision, amendment, verification, correction, completion and change without notice.

No representation, warranty or undertaking, express or implied, is made by the Company or any of the Company's affiliates or any of their respective directors, officers, employees, agents, consultants or advisors ("**Representatives**") or any other person as to, and no reliance should be placed on, the fairness, accuracy, completeness or correctness of the Information or the opinions contained therein or any other statement made or purported to be made in connection with the Company or the Group, for any purpose whatsoever, including but not limited to any investment considerations. No responsibility, obligation or liability whatsoever, whether arising in tort, contract or otherwise, is or will be accepted by the Company or any of their respective Representatives or any other person for any loss, cost or damage howsoever arising from any use of the Information, or for information or opinions or for any errors, omissions or misstatements contained therein or otherwise arising in connection therewith.

The Information is subject to updating, revision, amendment, verification, correction, completion and change without notice. In providing access to the Information, none of the Company or any of its respective Representatives or any other person undertakes any obligation to provide the attendee or recipient with access to any additional information or to update the Information or to correct any inaccuracies in any such Information, including any financial data or forward-looking statements. The Information should be considered in the context of the circumstances prevailing at the time and has not been, and will not be, updated to reflect material developments which may occur after the date thereof.

The Information may constitute or include forward-looking statements. Forward-looking statements are statements that are not historical facts and may be identified by words such as "plans", "targets", "aims", "believes", "expects", "anticipates", "intends", "estimates", "will", "may", "continues", "should" and similar expressions. These forward-looking statements reflect, at the time made, the Company's beliefs, intentions and current targets/aims concerning, among other things, the Company's or the Group's results of operations, financial condition, liquidity, prospects, growth and strategies. These statements are subject to many risks, uncertainties and assumptions. If any of these risks and uncertainties materializes or if the assumptions underlying any of the Company's forward-looking statements prove to be incorrect, the actual results may be materially different from those the Company expresses or implies by such statements. The Company does not intend or assume any obligation to update these forward-looking statements since they are based solely on the circumstances at the date of this document.

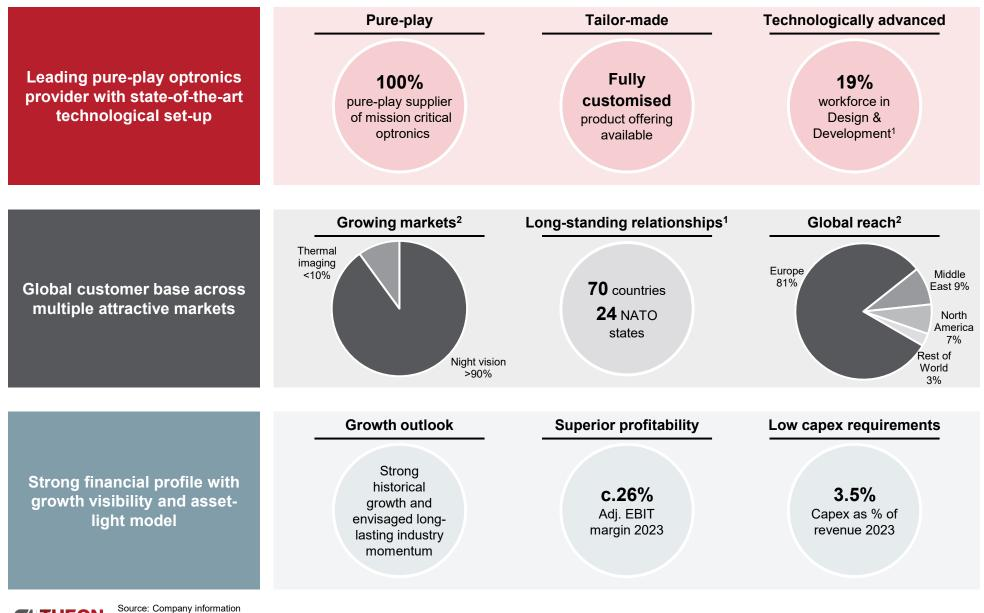
Certain financial data included in this Information consists of non-IFRS financial measures. These non-IFRS financial measures may not be comparable to similarly titled measures presented by other companies, nor should they be construed as an alternative to other financial measures determined in accordance with IFRS. Some of the financial information contained in this presentation is, as of date of this presentation, neither audited nor reviewed. Accordingly, such information presented herein is subject to change and should be treated as merely indicative of the performance of the Group.

To the extent available, the industry, market and competitive position data contained in the Information come from official or third-party sources. Third party industry publications, studies and surveys generally state that the data contained therein have been obtained from sources believed to be reliable, but that there is no guarantee of the accuracy or completeness of such data. While the Company believes that each of these publications, studies and surveys has been prepared by a reputable source, neither the Company nor any of its Representatives has independently verified the data contained therein. In addition, certain of the industry, market and competitive position data contained in the Information come from the Company's own internal research and estimates based on the knowledge and experience of the Company's management in the markets in which the Company and the other members of the Group operate. While the Company believes that such research and estimates are reasonable, they, and their underlying methodology and assumptions, have not been verified by any independent source for accuracy or completeness and are subject to change and correction without notice. Accordingly, reliance should not be placed on any of the industry, market or competitive position data contained in the Information.

This document is also not for publication, release or distribution in any other jurisdiction where to do so would constitute a violation of the relevant laws of such jurisdiction nor should it be taken or transmitted into such jurisdiction and persons into whose possession this document comes should inform themselves about and observe any such restrictions.



THEON INTERNATIONAL AT A GLANCE

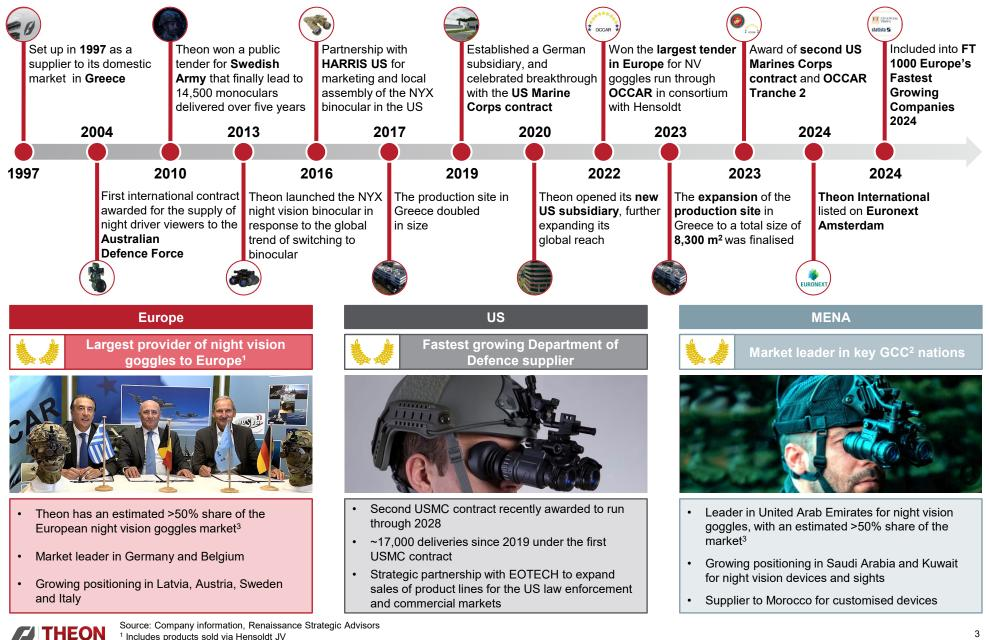


¹ As of 31 December 2023 INTERNATIONAL ² Based on revenue for 2023

Advanced Optronics

Theon is a leading independent provider of high-quality Night Vision & Thermal **Imaging solutions**

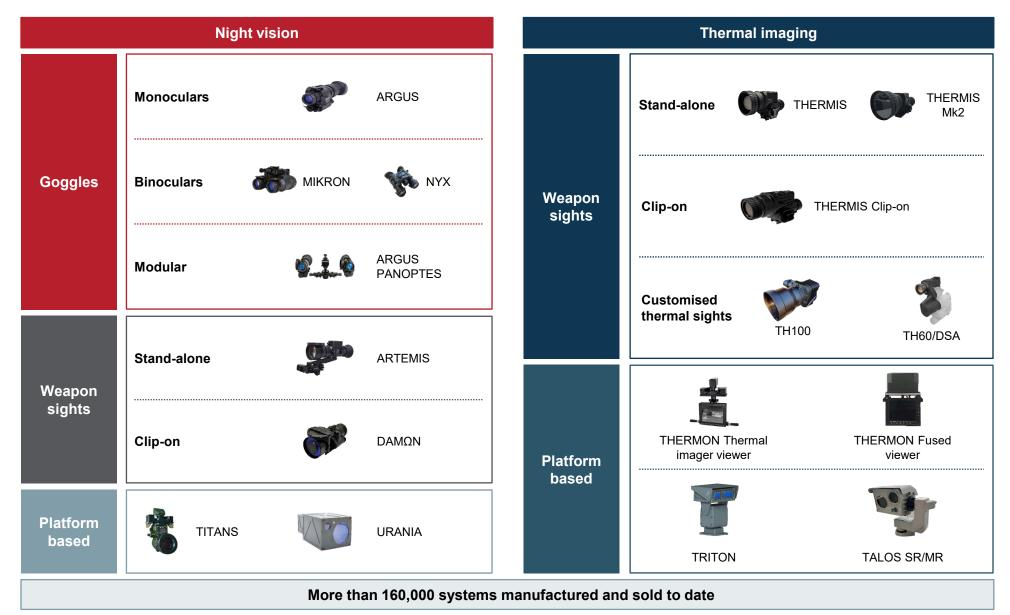
Proven track record that has led to a successful listing in Euronext, Amsterdam



² Gulf Cooperation Council ³ Based on sales revenue for 2022

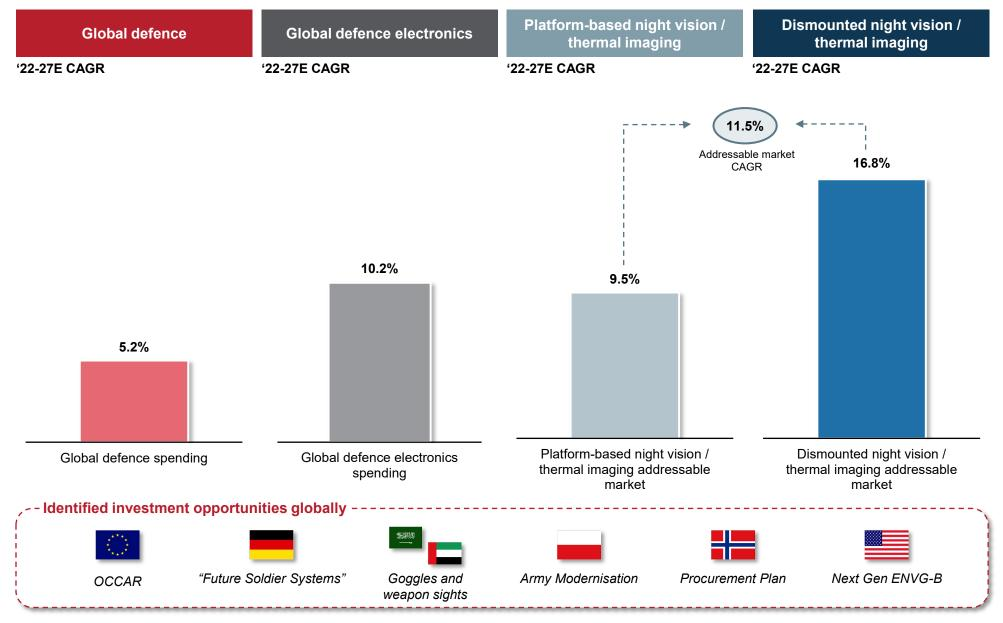
Advanced Optropics

FULL SUITE OF NIGHT VISION & THERMAL IMAGING PRODUCTS TAILORED TO CUSTOMER NEEDS





ATTRACTIVE GLOBAL INDUSTRY DYNAMICS WITH ENVISAGED LONG-LASTING MOMENTUM





DISRUPTIVE BUSINESS MODEL RELYING ON GLOBAL REACH AND PROPRIETARY TECHNOLOGICAL CAPABILITIES IN A FULLY INTEGRATED PRODUCTION SET-UP



Process & production capability

- Research, Design & Prototyping
- Testing & Evaluation

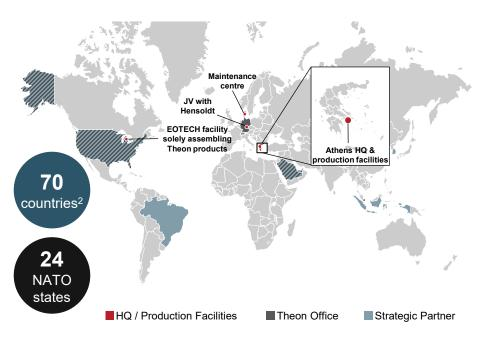
Global presence

- Product Development & Enhancement
- Enhanced Automation & Technology
- Aftermarket Support & Modernization





Theon manufacturing facilities





Original Athens facility 3,500 sqm



Wetzlar facility (Hensoldt JV) 300 sqm



New Athens facility 4,800 sqm



Plymouth facility (EOTECH) 100 sqm



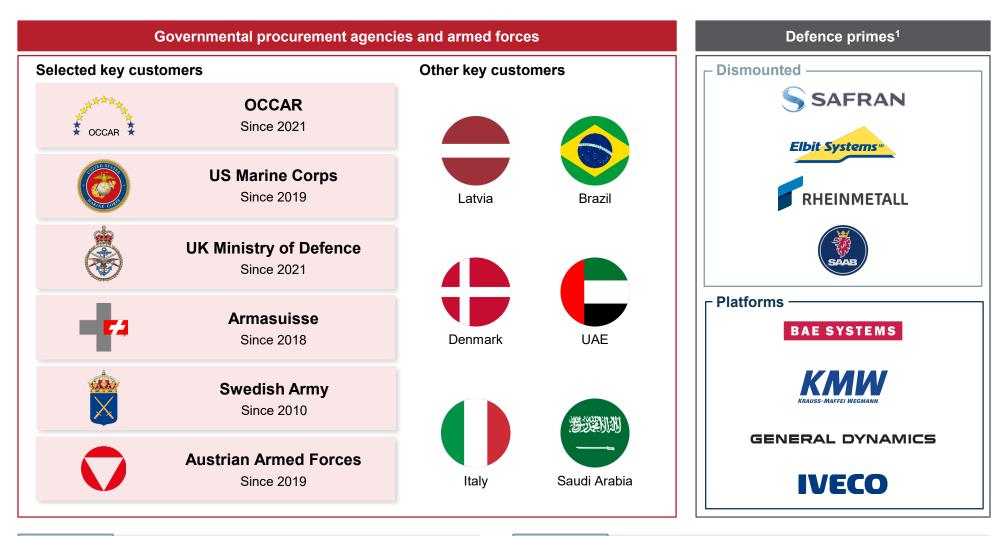
THEON'S EXPERTISE, ENGINEERING, AND MANUFACTURING CAPABILITIES ARE INSTRUMENTAL TO CREATING MISSION CRITICAL PRODUCTS

Optical engineering and design is a significant contributor to the optical performance of the system Theon value add in product System engineering and design determines the robustness and ergonomics of the system engineering and design Electronics engineering and design is a significant contributor to battery lifetime as well as resistance of the system against external electromagnetic interference Cutting-edge in-house product design, engineering and production Theon value add for High degree of product customisation to address specific customer needs (performance / customers situation driven)

System integration for enhanced situational awareness



LONG-STANDING RELATIONSHIPS WITH A DIVERSIFIED GLOBAL CUSTOMER BASE LEADING TO REPEATING BUSINESS





Largest contract ever signed for night vision goggles in the European market




"Top Greek Export Company 2023"²

THEON INTERNATIONAL Advanced Optronics Source: Company information ¹ Illustrative and non exhaustive list

² Awarded at the Greek Exports Forum & Awards 2023 Conference organised by the Union of Diplomatic Officials of Economic & Commercial Affairs

THEON PARTNERSHIPS ENABLE GLOBAL CUSTOMER REACH AND SUPPORT AN ASSET LIGHT MANUFACTURING FOOTPRINT





ATTRACTIVE FINANCIAL PROFILE CHARACTERISED BY HIGH REVENUE GROWTH, HIGH PROFITABILITY AND DIVIDEND DISTRIBUTION

FY 2023

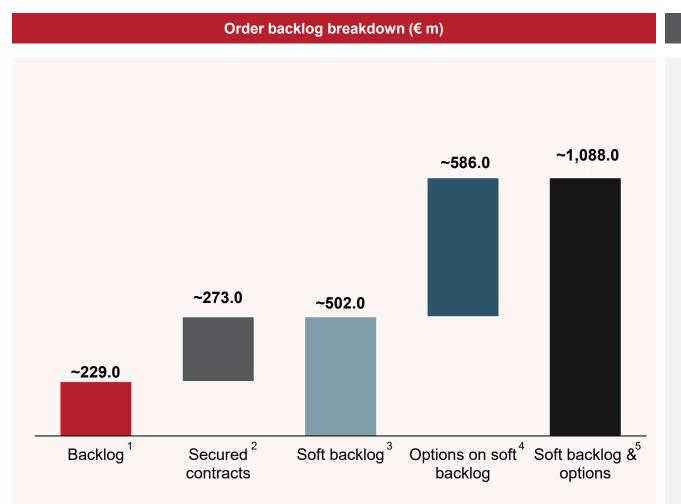




Source: Company information Note: Based on FY2023 financial results

Q1 TRADING UPDATE: MAINTAINING HIGH LEVEL BACKLOG

Q1 2024



Commentary

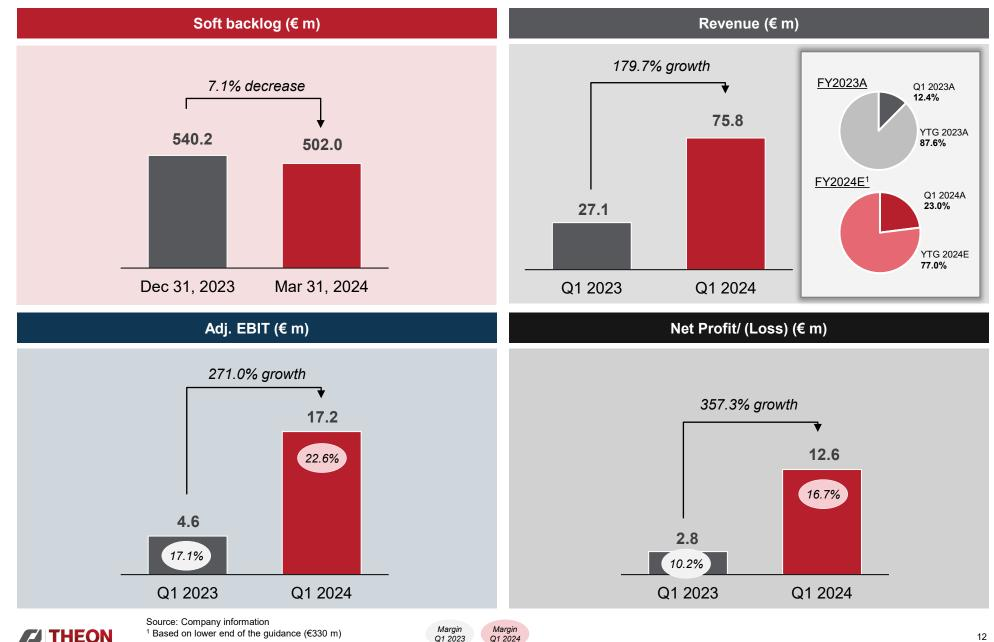
- Soft backlog includes order intake of ~€39 m, ~26% higher compared to Q1 2023 (~€31 m)
- More than 50% of the soft backlog is expected to be invoiced in 2024, ~40% in 2025 and ~10% from 2026 onwards
- The new OCCAR contract has been transferred to backlog as the amendment for ~16 k MIKRON was signed by the German parliament on 15 April

Source: Company information

- ¹ Backlog is defined as the value of the non-executed orders at the respective reporting date
- ² Secured contracts up to the respective reporting date subject to contract finalization and ratification by national parliaments in certain cases
- ³ Soft backlog is defined as the sum of the backlog as of 31 March 2024 (as set forth in footnote ¹) plus the secured contracts up to the same reporting date (as set forth in footnote ²)
- ⁴ Contractual options on soft backlog exercisable at discretion of the customer



Q1 2024 TRADING UPDATE: LOWER SEASONALITY AND STRONG QUARTERLY PERFORMANCE COMPARED TO PREVIOUS YEAR



INTERNATIONAL Advanced Optronics

	2024 target	Medium term target
Revenue	€330-350 m	Growth in line with addressable market
EBIT margin	Mid-twenties	Mid-twenties
Capex	€10-12 m	Capex as % of revenue in line with historical levels excluding Athens facility expansion
Dividend payout	40% to be proposed to AGM	30-40%



PLATFORM WELL POSITIONED TO DRIVE FURTHER ORGANIC AND INORGANIC GROWTH BEYOND CURRENT BUSINESS PLAN

